Reading Log (20 minutes a day)

Name Monday's date

	Book	Minutes	Parent
Day	Read	Read	Initials
Tuesday Monday			
Tuesday			
Thursday Wednesday			
Thursday			

Homework #18 Language Arts Skills

*Write your FIRST and LAST name (first letter capital - rest lowercase)


P	
Č.	
P	


*Book Skills Review:

I can identify the **front cover** of a book I can identify the **back cover** of a book I can identify the **title page** of a book I can **track the print** as we read in a book I can tell what the **author's job** is I can tell what the **illustrator's job** is


Yes	No?
Yes	No?
Yes	No?
Yes	No?
Yes	_ No
Yes	_ No


*Rhyming: Draw a line between the two pictures that rhyme





*Ending Sounds- Write the ending sound for each picture (lowercase letters).

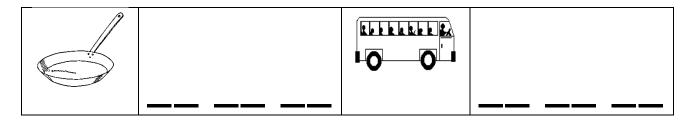





*Blending Words: First say each sound, next say the sounds together without pausing, last put the word together. Put a check mark next to the words your child successfully blends.

/y/ /a/ /m/ /s/	yyyyaaaammmmss	yams
/z/ /i/ /p/	zzzziiiipp	zip
/y/ /e/ /II/	yyyyeeeell	yell
/j/ /a/ /zz/	jjjjaaaazz	jazz

*Spelling CVC words: write the lowercase letters to spell the word for each picture (it may help to segment first and as they say each sound have them write the letter).





*Words are separated by spaces when writing: Write t activity, or come up with your own sentence and write fingers between each word to leave a space.	
<u></u>	
?	
	1
℃	
P	
*Segmenting Words- breaking words apart into individ	ual sounds.
 Say the whole word for your child and have them satisfied finger for that sound (you could also have them move Complete:YesNo 	· · · · · · · · · · · · · · · · · · ·
2. Once they have read the word, cover the word, tell you the first sound in the word. Then tell them the word the sounds they hear in the word. Complete:YesNo	•
After they have held up fingers or moved objects for the for each individual sound in the boxes behind each	, and the second

van		
tip		

wet		
fun		

	cat								pi	n						
*Reading Sentences: have your child read the sentences to you (help where needed).																
Can the man go to bed?(\checkmark) The pig and the hen can run(\checkmark)																
	hut is a			S			(√)	Do y	ou s	ee t	he p	lug f	or t	he		
separate	Words. Pure sheet of pest requires	aper ha	ave you	ır ch	ild p ı	racti	ce writing	g the sigh	nt wor	ds. (T	hese a					
	in		is	S			-		on		yo	ou		on		
	of		t	0			for	8	and		h	е		is		
	а		it	t			that				W	as		the		
	you		th	ne			and	t	hat		0	f		in	1	
	was	;	it	t			to		for			а		he		
 *I can count to before I make a mistake. If your child cannot count to 60 please practice until it becomes easy. *I can count by (before I make a mistake) by 10's to *Circle the numbers your child recognizes. 																
19	17	12	1 18	8	1	1	9	8	1		20	6	1	3		
2	10	3	7	7	1	6	5	11	1:	5	4	12	1	4		
*Write	<u>e the num</u>	bers	1 – 1C) in	ord	er (if there	are any	reve	ersals	have	your	child	corre	ect th	em

*Review More, Less, and Same (comparing sets of objects)
2. \ \ \ \ \ \ \ \ \ \ \ \ \ \ \ \ \ \ \
3. \ \ \ \ \ \ \ \ \ \ \ \ \ \ \ \ \ \ \
4.
Which row has the most Which row has the least
Which two rows have the same amount and